NEW ELECTRONICS JANUARY TO DECEMBER 2020



newelectronics

New Electronics has reported in accordance with ABC's industry-agreed standards for Business Magazines

newelectronics



14,683

CIRCULATION (AVERAGE PER ISSUE)

sales@newelectronics.co.uk

For more information:



MA Business Ltd



01322 221144

Issued: 08 Feb 2021

www.abc.org.uk

98.8%

CONTROLLED FREE Issue distributed 25/11/20

1.2%

OTHER FREE Issue distributed 25/11/20

PAID

MEMBERSHIP Issue distributed 25/11/20

EVERY 2 WEEKS 21 ISSUES

ELECTRONICS

MARKET SECTOR

NEW ELECTRONICS JANUARY TO DECEMBER 2020



AUDIT ISSUE ANALYSIS	TOTAL	UNITED KINGDOM	OTHER COUNTRIES	PRINT EDITION	UNITED KINGDOM	OTHER COUNTRIES	DIGITAL EDITION	UNITED KINGDOM	OTHER COUNTRIES
ISSUE DISTRIBUTED 25/11/20	13,760	13,723	37	3,498	3,461	37	10,262	10,262	-
FREE COPIES	13,760	13,723	37	3,498	3,461	37	10,262	10,262	-
CONTROLLED FREE	13,600	13,600	-	3,338	3,338	-	10,262	10,262	-
REQUESTED (INDIVIDUAL)	8,607	8,607	-	3,000	3,000	-	5,607	5,607	-
REQUESTED (COLLEAGUE)	1,539	1,539	-	-	-	-	1,539	1,539	-
NON-REQUESTED (NAME)	3,454	3,454	-	338	338	-	3,116	3,116	-
NON-REQUESTED (JOB)	-	-	-	-	-	-	-	-	-
OTHER FREE	160	123	37	160	123	37	-	-	-
NON-CONTROLLED FREE	160	123	37	160	123	37	-	-	-
MONITORED FREE DISTRIBUTION	-	-	-	-	-	-	-	-	-
SAMPLE FREE DISTRIBUTION	-	-	-	-	-	-	-	-	-
MEMBERSHIP COPIES	-	-	-	-	-	-	-	-	-
PAID COPIES	-	-	-	-	-	-	-	-	-
PAID SUBSCRIPTIONS	-	-	-	-	-	-	-	-	-
INDIVIDUAL	-	-	-	-	-	-	-	-	-
MULTIPLE COPY	-	-	-	-	-	-	-	-	-
CORPORATE	-	-	-	-	-	-	-	-	-
PAID SINGLE COPIES	-	-	-	-	-	-	-	-	-

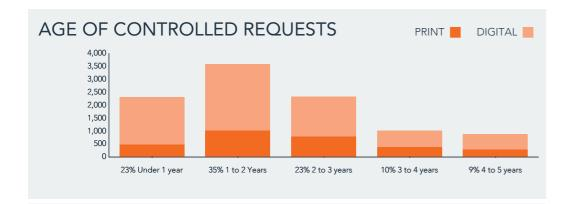
NEW ELECTRONICS JANUARY TO DECEMBER 2020

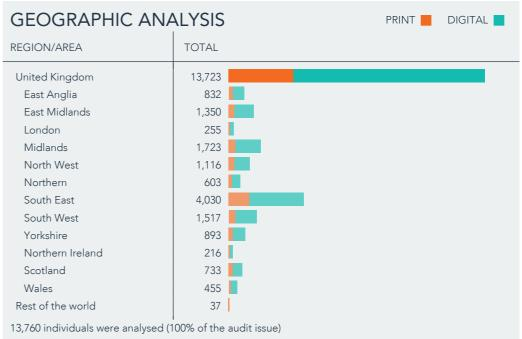


AUDIT ISSUE ANALYSIS

FREE COPIES DESCRIPTION

CONTROLLED: Engineers and Engineering management at their business addresses who directly control or influence the electronics design and specification function for electronics components, systems or materials and individuals directly responsible for the purchase of electronics components, systems or materials.





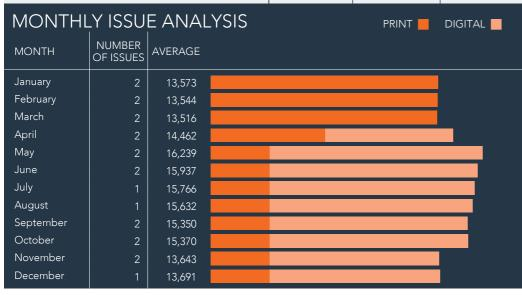
NEW ELECTRONICS

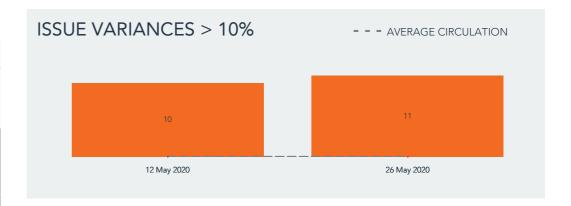
JANUARY TO DECEMBER 2020



AVERAGE CIRCULATION ANALYSIS

	TOTAL	UNITED KINGDOM	OTHER COUNTRIES
AVERAGE CIRCULATION	14,683	14,642	41
PRINT EDITION	6,685	6,644	41
DIGITAL EDITION	7,998	7,998	-





About this certificate

This certificate, issued 08/02/21, has been produced from data declared by MA Business Ltd as being prepared in accordance with the ABC Reporting Standards. If a subsequent audit or inspection reveals a material inaccuracy we will publish an updated certificate.

While care has been taken to ensure the information presented is correct, ABC cannot accept responsibility for any errors or omissions.

© Copyright ABC and MA Business Ltd.

This certificate is supported by the following organisations:









About ABC

ABC delivers a stamp of trust for the media industry. We are owned and developed jointly by media owners, advertisers and agencies to set agreed standards for media brand measurement across print, digital and events.

ABC is also a trusted verification provider. We audit media brand measurement data and the adoption of good practice and processes to industry-agreed standards.

Established in 1931, ABC was the first UK Joint Industry Currency (JIC) and is a founder of the International Federation of ABCs.

For more information please visit: www.abc.org.uk



